busu Language learning survey 2017

At busuu we connect language learners from all over the world.

We have asked our community about their language learning journey. Here's is a comprehensive overview of our customers' language learning journey.

Results

Demographics Language learning Learning with busuu Progress

> Second community Second community Help Im Gold, Kan from Help, Im Help Im Second Community Second

PARM

Hog in Cool , and han the in the second and the interval of the second and the se

Survey conducted in February 2017

Demographics

Age

<18	8%
18-24	14%
25-34	20%
35-44	18%
45-54	17%
55-64	14%
65-74	7%
75+	2%

Gender	
Female	49%
Male	51%

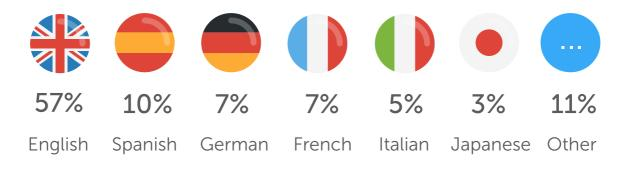


Education & Profession

3% Education 14% 42% University School High School Masters 35% PhD Professions Employed (full-time) 9% Self-employed / Entrepreneur / Freelance 10% 39% Retired Student (University / Higher Education) 10% Not working / Career break 12% 14% Student (School / High School) Employed (part-time)

Language learning

Which language are you learning?



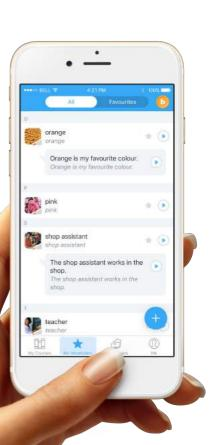
Why are you learning with busuu?



Bite-sized lessons	14%
Easy to use	11%
Topic-based lessons	5%
Grammar explanations	4%
Corrections from native speakers	4%
Speaking practise	3%

59%

use busuu because of the variety of features like Vocabulary Trainer

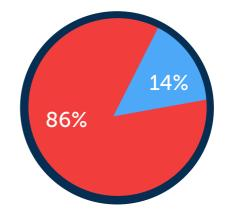


Why are you learning a language?

V	To improve my career opportunities	41%
	When travelling, I want to converse with locals	33%
	I'm interested in other cultures and languages	10%
	Self-improvement is important to me	6%
	To talk to my friends who are natives in the language	5%
	I want to live abroad	3%
U	To refresh my language skills	2%
	I want to converse with my partner's family	1%

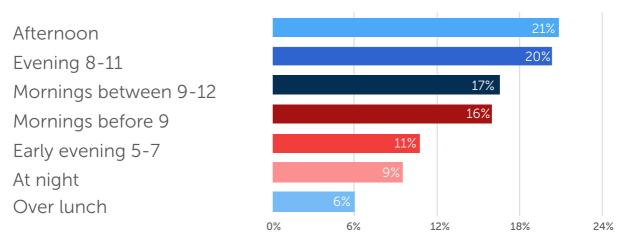
Routine

- I have a learning schedule I follow
- I learn as and when I have time



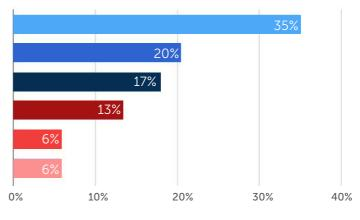


When



How often

A few times a week I haven't used it in a while Occasionally Every day Several times a month Once a week

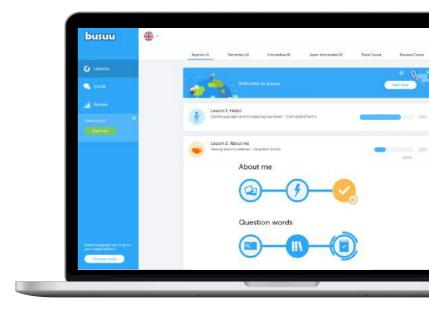


Total hours learned so far



Which platforms do you use?





Features

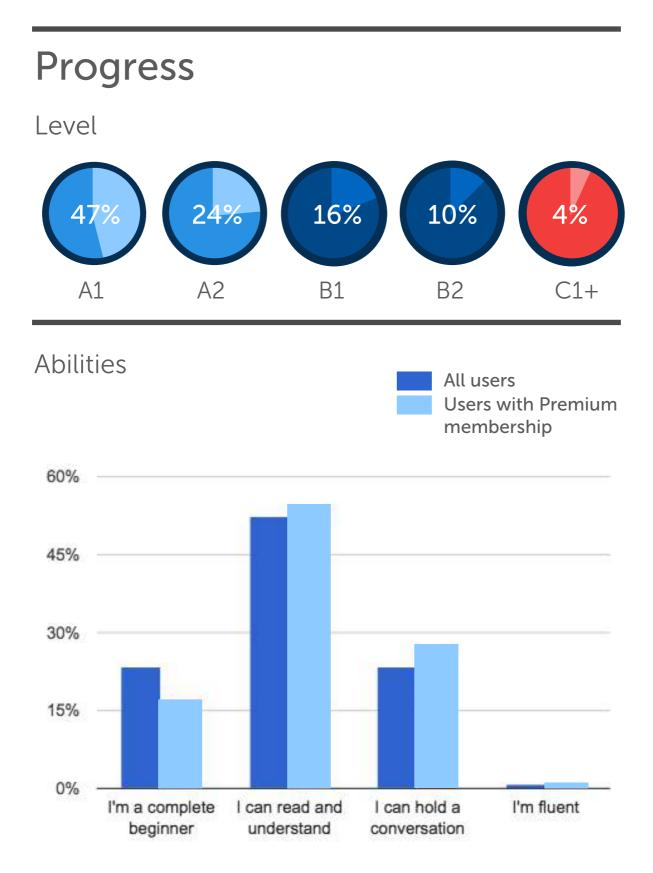
Which busuu features do you use?



50% of our users use flashcards

- 2. Vocabulary trainer
- 3. Speaking practice
- 4. Offline mode in the app
- 5. Corrections from native speakers





Country comparison

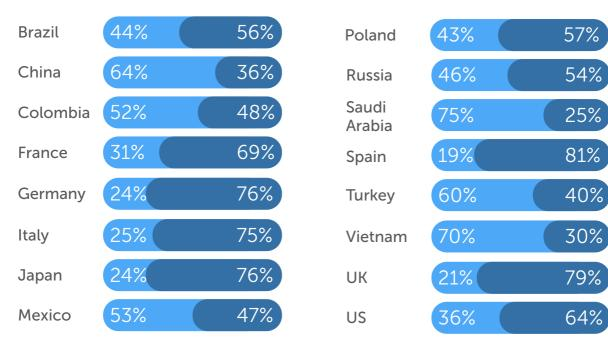
Demographics Language learned by country Learning with busuu What users say

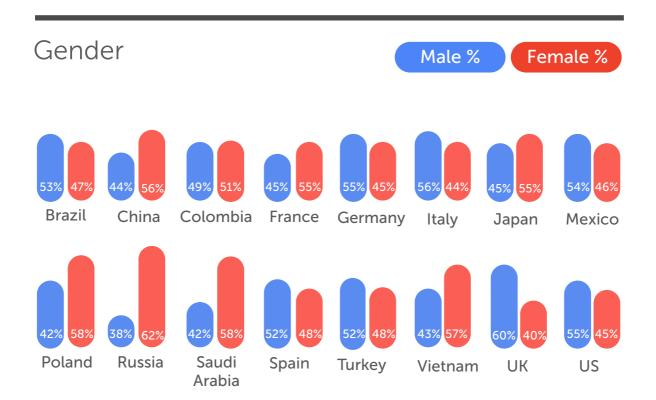


Comparison across Countries

Age







Language learned across countries

Brazil	58%	10%	9%
China	58%	10%	8%
Colombia	70%	8%	6%
France	48%	16%	9%
Germany	44%	14%	13%
Italy	57%	11%	7%
Japan	71%	8%	6%
Mexico	69%	6%	4%
Poland	63%	7%	6%
Russia	67%	9%	7%
Saudi Arabia	87%	4%	— 3%
Spain	66%	10%	7%
Turkey	67%	7%	7%
Vietnam	73%	11%	5%
UK	26%	24%	14%
US	33%	24%	12%

Reasons for learning

Work	
Brazil	
China	
Japan	
Poland	
Saudi Arabia	



Travel Germany France UK US



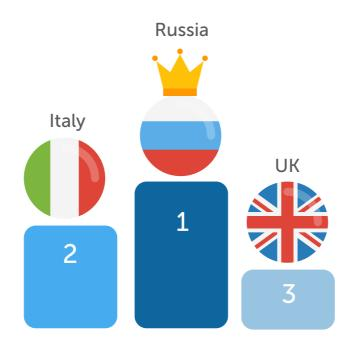
Work & travel Italy Russia

Learning with busuu

Average hours learned so far



Learning progress



"I can hold a conversation in a foreign language"



And finally...

95% of Premium users recommend busuu

Contact us

www.busuu.com/press press@busuu.com



